# ICS-G7748A/G7750A/G7752A/ G7848A/G7850A/G7852A Series

#### 

TAIWAN EXCELLENCE 2012

48G/48G+2 10GbE/48G+4 10GbE-port Layer 2/Layer 3 full Gigabit modular managed Ethernet switches



\*Available in Q3, 2014

- > Up to 48 Gigabit Ethernet ports plus 4 10G Ethernet ports
- > Up to 52 optical fiber connections (SFP slots)
- > Fanless, -10 to 60°C operating temperature range
- > Modular design for maximum flexibility and hassle-free future expansion
- > Hot swap interface and power modules for continuous operation
- > Turbo Ring and Turbo Chain (recovery time < 50 ms @ 250 switches), RSTP/STP, and MSTP for network redundancy
- > Isolated redundant power inputs with universal 110/220 VAC power supply range
- > Layer 3 routing interconnects multiple LAN segments (ICS-G7800A series)



## **Introduction**

Process automation and transportation automation applications combine data, voice, and video, and consequently require high performance and high reliability. The ICS-G7748A/G7750A/G7752A/ G7848A/G7850A/G7852A series full Gigabit backbone switches' modular design makes network planning easy, and allows greater flexibility by letting you install up to 48 Gigabit Ethernet ports plus 4 10 Gigabit Ethernet ports. The ICS-G7848A/G7850A/G7852A series also supports Layer 3 routing functionality to facilitate the deployment of applications across networks, making them ideal for large scale industrial networks. The ICS-G7748A/G7750A/G7752A/ G7848A/G7850A/G7852A's full Gigabit capability increases bandwidth to provide high performance and the ability to quickly transfer large amounts of video, voice, and data across a network. The switches support the Turbo Ring, Turbo Chain, and RSTP/STP redundancy protocols, and are fanless and come with an isolated redundant power supply to increase system reliability and the availability of your network backbone.

## **Features and Benefits**

- Layer 3 switching functionality to move data and information across networks (ICS-G7800A series)
- Command line interface (CLI) for quickly configuring major managed functions
- Supports advanced VLAN capability with Q-in-Q tagging
- Software based IEEE 1588 PTPv2 (Precision Time Protocol) for precise time synchronization of networks
- DHCP Option 82 for IP address assignment with different policies
- Support EtherNet/IP and Modbus/TCP protocols for device management and monitoring
- Compatible with EtherNet/IP protocols for transparent data transmission
- Redundant Gigabit Turbo Ring and Turbo Chain (recovery time < 50 ms @ 250 switches), RSTP/STP, and MSTP for network redundancy
- IGMP snooping and GMRP for filtering multicast traffic

- · IEEE 802.1Q VLAN and GVRP protocol to ease network planning
- QoS (IEEE 802.1p/1Q and TOS/DiffServ) to increase determinism
- Port Trunking for optimum bandwidth utilization
- TACACS+, SNMPv3, IEEE 802.1X, HTTPS, and SSH to enhance network security
- Access control lists (ACL) increase the flexibility and security of network management (ICS-G7800A series)
- SNMPv1/v2c/v3 for different levels of network management
- · RMON for efficient network monitoring and proactive capability
- · Bandwidth management prevents unpredictable network status
- Lock port function for blocking unauthorized access based on MAC address
- Port mirroring for online debugging
- Automatic warning by exception through e-mail, relay output
- Digital inputs for integrating sensors and alarms with IP networks
- · Redundant, dual AC power inputs

# **:** Specifications

## Technology

Standards: IEEE 802.3 for 10BaseT IEEE 802.3u for 100BaseT(X) and 100BaseFX IEEE 802.3ab for 1000BaseT(X) IEEE 802.3z for 1000BaseSX/LX/LHX/ZX IEEE 802.3ae for 10 Gigabit Ethernet IEEE 802.3x for Flow Control IEEE 802.1D-2004 for Spanning Tree Protocol IEEE 802.1w for Rapid Spanning Tree Protocol IEEE 802.1s for Multiple Spanning Tree Protocol IEEE 802.1Q for VLAN Tagging IEEE 802.1p for Class of Service IEEE 802.1X for Authentication IEEE 802.3ad for Port Trunk with LACP Protocols: IGMPv1/v2. GMRP. GVRP. SNMPv1/v2c/v3. DHCP Server/ Client, BootP, TFTP, SNTP, SMTP, RARP, RMON, HTTP, HTTPS, Telnet, Syslog, DHCP Option 66/67/82, SSH, LLDP, IEEE 1588 PTP V2, EtherNet/IP, Modbus/TCP, SNMP Inform, NTP Server/Client, IPv6 (ICS-G7700A series) Laver 3 Switching: Static routing, RIP V1/V2, OSPF, DVMRP, PIM-DM, PIM-SM, PIM-SSM (ICS-G7800A series) Layer 3 Switching Redundancy: VRRP (ICS-G7800A series) MIB: MIB-II, Ethernet-like MIB, P-BRIDGE MIB, Q-BRIDGE MIB, Bridge MIB. RSTP MIB. RMON MIB Groups 1, 2, 3, 9

Flow Control: IEEE 802.3x flow control, back pressure flow control Switch Properties

## Priority Queues: 8

Max. Number of Available VLANs: 256 VLAN ID Range: VID 1 to 4094 IGMP Groups and Multicast Route: 1000 MAC Table Size: 16 K Packet Buffer Size: 12 Mbit DRAM Size: 128 MB Flash Size: 16 MB Jumbo Frame Size: 9.6 KB Switching Fabric Capacity: ICS-G7748A/G7848A: 96 Gbps ICS-G7750A/G7850A: 136 Gbps ICS-G7752A/G7852A: 176 Gbps Forwarding Rate: Max. 130.95 Mpps (packets per second)

### Interface

**Gigabit Ethernet:** 12 slots for 4-port interface modules, 10/100/1000BaseT(X) or 100/1000BaseSFP slots Note: See the IM-G7000A datasheet for Gigabit Ethernet module product information.

10 Gigabit Ethernet: 2 or 4 10GbE SFP+ slots (ICS-G7750A/G7850A and ICS-G7752A/G7852A only)

Console Port: USB-serial console (Type B connector)

Storage Port: USB storage (Type A connector for ABC-02-USB) LED Indicators: STATE, PWR1, PWR2, FAULT, MSTR/HEAD, CPLR/ TAIL, 1/2/3/4 for 10GbE port (ICS-G7750A/G7850A and ICS-G7752A/ G7852A only)

Alarm Contact: 1 relay output with current carrying capacity of 2 A @ 30 VDC

**Digital Inputs:** 1 input with the same ground, but electrically isolated from the electronics.

• +13 to +30 V for state "1"

- -30 to +1 V for state "0"
- Max. input current: 8 mA

## **Power Requirements**

Input Voltage: 110/220 VAC (85 to 264 VAC) Input Current:

ICS-G7748A/G7848A: Max. 1.02/0.6 A @ 110/220 VAC ICS-G7750A/G7850A: Max. 1.1/0.64 A @ 110/220 VAC ICS-G7752A/G7852A: Max. 1.19/0.68 A @ 110/220 VAC **Overload Current Protection:** Present

#### Reverse Polarity Protection: Present

## **Physical Characteristics**

Housing: IP30 protection Dimensions: 440 x 176 x 523.8 mm (17.32 x 6.93 x 20.62 in) Weight: 12.9 kg Installation: 19" rack mounting

#### **Environmental Limits**

Operating Temperature: -10 to 60°C (14 to 140°F) Storage Temperature: -40 to 85°C (-40 to 185°F) Ambient Relative Humidity: 5 to 95% (non-condensing)

### **Standards and Certifications**

Safety: UL 60950-1, EN 60950-1 EMI: FCC Part 15 Subpart B Class A, EN 55022 Class A EMS: EN 61000-4-2 (ESD) Level 3, EN 61000-4-3 (RS) Level 3, EN 61000-4-4 (EFT) Level 3, EN 61000-4-5 (Surge) Level 3, EN 61000-4-6 (CS) Level 3, EN 61000-4-8, EN 61000-4-11 Rail Traffic: EN 50121-4 Shock: IEC 60068-2-27 Freefall: IEC 60068-2-32 Vibration: IEC 60068-2-6 Note: Please check Moxa's website for the most up-to-date certification status.

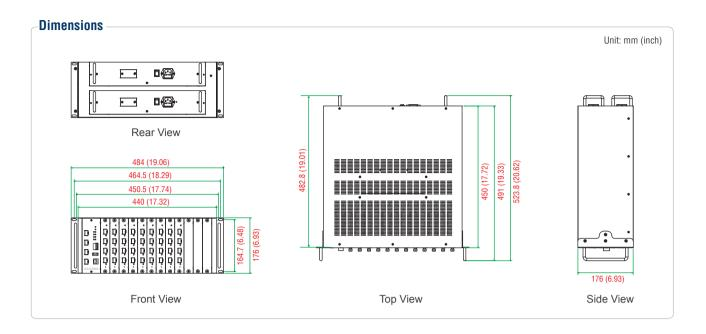
MTBF (mean time between failures) Time: ICS-G7748A/G7848A: 314.973 hrs

ICS-G7750A/G7850A: 282,329 hrs ICS-G7752A/G7852A: 274,488 hrs Database: Telcordia (Bellcore), GB

## Warranty

Warranty Period: 5 years Details: See www.moxa.com/warranty





## : Ordering Information

#### Step 1: Select Ethernet switch system

ICS-G7748A/G7750A/G7752A/G7848A/ G7850A/G7852A with power supply Step 2: Select interface modules



Note: The ICS-G7748A/G7750A/G7752A/G7848A/G7850A/G7852A Ethernet switch system is delivered without interface modules. See the IM-G7000A datasheet to determine which interface modules are suitable for your application. See the SFP-10G, SFP-1G, and SFP-1FE datasheets for SFP module product information.

## **Available Models**

| Available Models                                 |                           | Port Interface   | Power Supply        |                         |                         |  |  |  |
|--|---------------------------|------------------|---------------------|-------------------------|-------------------------|--|--|--|
| Standard Temperature                             | Gigabit                   | Ethernet         | 10 Gigabit Ethernet | Isolated Power Supply 1 | Isolated Power Supply 2 |  |  |  |
| (-10 to 60°C)                                    | 10/100/1000BaseT(X)       | 100/1000BaseSFP* | 10GbE SFP+*         | HV: 85 to 264 VAC       | HV: 85 to 264 VAC       |  |  |  |
| ICS-G7748A/G7750A/G7752A Series Layer 2 Switches |                           |                  |                     |                         |                         |  |  |  |
| ICS-G7748A-HV-HV                                 | up to 48                  | up to 48         | -                   | 1                       | 1                       |  |  |  |
| ICS-G7750A-2XG-HV-HV                             | up to 48                  | up to 48         | 2                   | 1                       | 1                       |  |  |  |
| ICS-G7752A-4XG-HV-HV                             | up to 48                  | up to 48         | 4                   | 1                       | 1                       |  |  |  |
| ICS-G7848A/G7850A/G7852/                         | A Series Layer 3 Switches | 3                |                     |                         |                         |  |  |  |
| ICS-G7848A-HV-HV                                 | up to 48                  | up to 48         | -                   | 1                       | 1                       |  |  |  |
| ICS-G7850A-2XG-HV-HV                             | up to 48                  | up to 48         | 2                   | 1                       | 1                       |  |  |  |
| ICS-G7852A-4XG-HV-HV                             | up to 48                  | up to 48         | 4                   | 1                       | 1                       |  |  |  |

Note: The ICS-G7748A/G7750A/G7752A/G7848A/G7850A/G7852A series supports 10GbE SFP+ and 100/1000BaseSFP slots. See the SFP-10G, SFP-1G, and SFP-1FE datasheets for SFP module product information.

**Optional Accessories** (can be purchased separately) **MXview:** Moxa industrial network management software with 50, 100, 250, 500, 1000, or 2000 nodes

EDS-SNMP OPC Server Pro: OPC server software that works with all SNMP devices

ABC-02-USB: Configuration backup and restoration tool for managed Ethernet switches, 0 to 60°C operating temperature Power Cords: See Appendix A for details

## Package Checklist

- ICS-G7748A/G7750A/G7752A/G7848A/G7850A/G7852A switch
- 12 interface cover plates
- USB cable (Type A male to Type B male)
- 2 power cords (US type x 1, EU type x 1)
- Protective caps for unused ports
- 2 rackmount ears
- Documentation and software CD
- Hardware installation guide (printed)
- Warranty card

# **IM-G7000A Series**

*4G-port Gigabit Ethernet interface modules for ICS-G7748A/G7750A/G7752A/G7848A/G7850A/G7852A series modular managed Ethernet switches* 



Dimensions

0

Ģ

Ď

Ď

 $\Box$ 

0

28.8 (1.13)

(6.88

0

Ď

Ď

Ď

D

0

Front View

Θ

<u>0000</u> ::::: 0

## Interface

Fiber Ports: 100/1000BaseSFP slot RJ45 Ports: 10/100/1000BaseT(X) auto negotiation speed. Full/Half

duplex mode, and auto MDI/MDI-X connection

**PoE+ Ports:** 10/100/1000BaseT(X) auto negotiation speed, compliant with IEEE 802.3af/at high power mode up to 36 W

LED Indicators: STAT, 10/100/1000 for TP port, 100/1000 for fiber port

Hot Swap Button: Push this button prior to swapping IM-G7000A modules

## **Power Requirements**

Power Consumption: IM-G7000A-4GTX: 4.1 W IM-G7000A-4GSFP: 3.3 W IM-G7000A-4PoE: 6.07 W (without PD power consumption) NOTE: The IM-G7000A-4PoE must be connected to a 48 VDC external power supply to provide power to PoE devices.

## **Physical Characteristics**

Housing: IP30 protection Dimensions: 28.8 x 174.7 x 166.8 mm (1.13 x 6.88 x 6.57 in) Weight: 220 g

MTBF (mean time between failures)

Time: IM-G7000A-4GTX: 1,569,520 hrs IM-G7000A-4GSFP: 1,544,084 hrs IM-G7000A-4PoE: 394,348 hrs

## Warranty

Warranty Period: 5 years Details: See www.moxa.com/warranty

# **:** Ordering Information

## Available Models

MOX/

IM-G7000A-4GTX: Gigabit Ethernet interface module with 4 10/100/1000BaseT(X) ports, -10 to 60°C operating temperature

IM-G7000A-4GSFP: Gigabit Ethernet interface module with 4 100/1000BaseSFP slots, -10 to 60°C operating temperature

**IM-G7000A-4PoE:** Gigabit Ethernet PoE+ interface module with 4 10/100/1000BaseT(X) ports, -10 to 60°C operating temperature

Note: See the SFP-1G, SFP-1G Copper, and SFP-1FE datasheets for SFP module product information.

## Package Checklist -

• IM-G7000A interface module

Unit: mm (inch)

10 (0.39)

174.7

7 (6.88)

Ю

Top View

157.1 (6.19) -144.9 (5.70)

0

0

Side View

Warranty card



# **SFP-10G Series**

# 1-port 10 Gigabit Ethernet SFP+ modules



- > Compliant with IEEE 802.3ae
- > SFF-8432 SFP+ MSA compliant
- > Hot pluggable LC duplex connector
- > Class 1 Laser International Safety Standard IEC 825 compliant
- > RoHS compliant



# : Specifications

## **Optical Fiber**

|                  | 10 Gigabit Ethernet                     |                    |                    |  |  |  |  |
|------------------|---|--------------------|--------------------|--|--|--|--|
|                  | SFP-SR                                  | SFP-LR             | SFP-ER             |  |  |  |  |
| Wavelength       | 850 nm                                  | 1310 nm            | 1550 nm            |  |  |  |  |
| Max. TX          | -1 dBm                                  | 0.5 dBm            | 4 dBm              |  |  |  |  |
| Min. TX          | -5 dBm                                  | -8.2 dBm           | -4.7 dBm           |  |  |  |  |
| RX Sensitivity   | -10 dBm                                 | -14.4 dBm          | -15.8 dBm          |  |  |  |  |
| Link Budget      | 5 dB                                    | 6.2 dB             | 11.1 dB            |  |  |  |  |
| Typical Distance | 33 m <sup>a</sup><br>300 m <sup>b</sup> | 10 km <sup>C</sup> | 40 km <sup>C</sup> |  |  |  |  |
| Saturation       | -1 dBm                                  | -0.5 dBm           | -1 dBm             |  |  |  |  |

a. 62.5/125 um. 200 MHz\*km (OM1) multi-mode fiber optic cable b. 50/125 µm, 2000 MHz\*km (OM3) multi-mode fiber optic cable

c. 9/125  $\mu m$  single-mode fiber optic cable

#### Interface

**Connectors:** Duplex LC Connector 10G Ethernet Ports: 1

## **Environmental Limits**

Operating Temperature: 0 to 60°C (32 to 176°F) Note: When the SFP-10GERLC is used with ICS-G7750A/G7752A/G7850A/ G7852A series, operating temperature is 0 to 55°C (32 to 131°F).

## **Crdering Information**

## Available Models

SFP-10GSRLC: SFP+ module with 1 10GBase-SR port for 33 m transmission, LC connector, 0 to 60°C operating temperature

SFP-10GLRLC: SFP+ module with 1 10GBase-LR port for 10 km transmission, LC connector, 0 to 60°C operating temperature

SFP-10GERLC: SFP+ module with 1 10GBase-ER port for 40 km transmission, LC connector, 0 to 60°C operating temperature

Note: SFP-10GERLC will be available in Q3, 2014.

### The SFP 10G series modules can be used with the following products SFP-10GSRLC/SFP-10GLRLC:

ICS-G7850A/G7852A series, ICS-G7850/G7852 series, ICS-G7750A/G7752A series, ICS-G7750/G7752 series, ICS-G7826A/G7828A series, ICS-G7826/G7828 series, ICS-G7526A/G7528A series, ICS-G7526/G7528 series SFP-10GERLC:

ICS-G7850A/G7852A series, ICS-G7750A/G7752A series, ICS-G7826A/G7828A series, ICS-G7526A/G7528A series

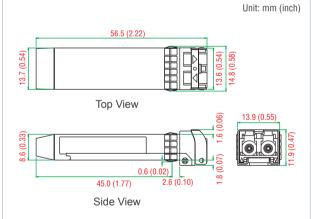
## Storage Temperature: -40 to 85°C (-40 to 185°F) Ambient Relative Humidity: 5 to 95% (non-condensing) **Standards and Certifications**

### Safety: UL 60950-1, TÜV

## Warranty

Warranty Period: 5 years Details: See www.moxa.com/warranty

#### Dimensions



## Package Checklist

- SFP-10G module
- Warranty card



# **SFP-1G Series**

# -1-port Gigabit Ethernet SFP modules



- > IEEE 802.3z compliant
- > Differential LVPECL inputs and outputs
- > TTL signal detect indicator
- > Hot pluggable LC duplex connector
- > Class 1 laser product, complies with EN 60825-1



# **:** Specifications

### **Optical Fiber**

|                     |                    | Gigabit Ethernet  |                    |                    |                    |                    |                     |                     |                           |                           |         |                           |                           |                 |
|---------------------|--------------------|-------------------|--------------------|--------------------|--------------------|--------------------|---------------------|---------------------|---------------------------|---------------------------|---------|---------------------------|---------------------------|-----------------|
|                     | SFP-SX             | SFP-LSX           | SFP-LX             | SFP-LH             | SFP-LHX            | SFP-ZX             | SFP-EZX             | SFP-EZX-120         | SFP-10A                   | SFP-10B                   | SFP-20A | SFP-20B                   | SFP-40A                   | SFP-40B         |
| Wavelength          | 850 nm             | 1310 nm           | 1310 nm            | 1310 nm            | 1310 nm            | 1550 nm            | 1550 nm             | 1550 nm             | TX 1310 nm,<br>RX 1550 nm | TX 1550 nm,<br>RX 1310 nm |         | TX 1550 nm,<br>RX 1310 nm | TX 1310 nm,<br>RX 1550 nm | ,               |
| Max. TX             | -4 dBm             | -1 dBm            | -3 dBm             | -2 dBm             | 1 dBm              | 5 dBm              | 5 dBm               | 3 dBm               | -3 (                      | dBm                       | -2 (    | 1Bm                       | 2 d                       | Bm              |
| Min. TX             | -9.5 dBm           | -9 dBm            | -9.5 dBm           | -8 dBm             | -4 dBm             | 0 dBm              | 0 dBm               | -2 dBm              | -9 (                      | dBm                       | -8 (    | lBm                       | -3 d                      | IBm             |
| RX<br>Sensitivity   | -18 dBm            | -19 dBm           | -20 dBm            | -23 dBm            | -24 dBm            | -24 dBm            | -30 dBm             | -33 dBm             | -21                       | dBm                       | -23     | dBm                       | -23                       | dBm             |
| Link<br>Budget      | 8.5 dB             | 10 dB             | 10.5 dB            | 15 dB              | 20 dB              | 24 dB              | 30 dB               | 31 dB               | 12                        | dB                        | 15      | dB                        | 20                        | dB              |
| Typical<br>Distance | 550 m <sup>a</sup> | 2 km <sup>b</sup> | 10 km <sup>C</sup> | 30 km <sup>C</sup> | 40 km <sup>C</sup> | 80 km <sup>C</sup> | 110 km <sup>c</sup> | 120 km <sup>C</sup> | 10                        | km <sup>C</sup>           | 20      | km <sup>C</sup>           | 40 H                      | ۲m <sup>C</sup> |
| Saturation          | 0 dBm              | -3 dBm            | -3 dBm             | -3 dBm             | -3 dBm             | -3 dBm             | -3 dBm              | -8 dBm              | -1 (                      | dBm                       | -1 (    | lBm                       | -1 d                      | IBm             |

a. 50/125 µm, 400 MHz-km or 62.5/125 µm, 500 MHz-km @ 850 nm multi-mode fiber optic cable

b. 62.5/125 µm, 750 MHz-km @ 1310 nm multi-mode fiber optic cable

c. 9/125  $\mu m$  single-mode fiber optic cable

Note: The actual communication distance depends on many factors, including connector loss, cable deployment, and the age of the cabling system. We recommend doing a link budget analysis and reserving a 3 dB margin for such factors.

#### Interface

#### Ethernet Ports: 1

**Connectors:** Duplex LC Connector or Simplex LC Connector (WDM-type only) Note: WDM-type SFP modules must be used in pairs (e.g., SFP-1G10ALC and SFP-1G10BLC) Note: When connecting long distance SFP (SFP-ZX, EZX or EZX-120), please ensure at least 5 dB attenuation between both ends. Without attenuation, excessive optical power may damage the transeivers.

## **Environmental Limits**

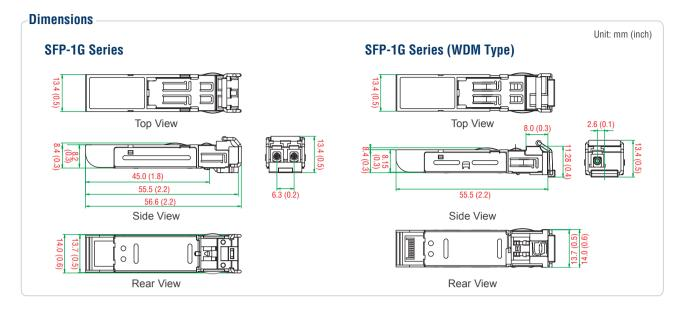
Operating Temperature: Standard Models: 0 to 60°C (32 to 140°F) Wide Temp. Models: -40 to 85°C (-40 to 185°F) Storage Temperature: -40 to 85°C (-40 to 185°F) Ambient Relative Humidity: 5 to 95% (non-condensing)

#### Standards and Certifications

Safety: UL 60950-1, TÜV Marine: DNV, GL, LR, NK

### Warranty

Warranty Period: 5 years Details: See www.moxa.com/warranty



# **Crdering Information**

## **SFP Modules**

| Availab         | le Models     | Port Interface |               |               |               |               |               |               |               |
|-----------------|---------------|----------------|---------------|---------------|---------------|---------------|---------------|---------------|---------------|
| Standard        | Wide          | 1000BaseSX,    | 1000BaseLSX,  | 1000BaseLX.   | 1000BaseLH,   | 1000BaseLHX,  | 1000BaseZX,   | 1000BaseEZX,  | 1000BaseEZX,  |
| Temperature     | Temperature   | LC Connector,  | LC Connector, | LC Connector, | LC Connector, | LC Connector, | LC Connector, | LC Connector, | LC Connector, |
| (0 to 60°C)     | (-40 to 85°C) | 0.5 km         | 2 km          | 10 km         | 30 km         | 40 km         | 80 km         | 110 km        | 120 km        |
| SFP-1GSXLC      | SFP-1GSXLC-T* | 1              | -             | -             | -             | -             | -             | -             | -             |
| SFP-1GLSXLC     | SFP-1GLSXLC-T | -              | 1             | -             | -             | -             | -             | -             | -             |
| SFP-1GLXLC      | SFP-1GLXLC-T  | -              | -             | 1             | -             | -             | -             | -             | -             |
| SFP-1GLHLC      | SFP-1GLHLC-T  | -              | -             | -             | 1             | -             | -             | -             | -             |
| SFP-1GLHXLC     | SFP-1GLHXLC-T | -              | -             | -             | -             | 1             | -             | -             | -             |
| SFP-1GZXLC      | SFP-1GZXLC-T  | -              | -             | -             | -             | -             | 1             | -             | -             |
| SFP-1GEZXLC     | -             | -              | -             | -             | -             | -             | -             | 1             | -             |
| SFP-1GEZXLC-120 | -             | -              | -             | -             | -             | -             | -             | -             | 1             |

\*SFP-1GSXLC-T: -20 to 75°C operating temperature

## WDM-type (BiDi) SFP Modules

| Availab              | Port Interface   |                         |            |                         |            |                     |             |  |
|----------------------|------------------|-------------------------|------------|-------------------------|------------|---------------------|-------------|--|
|                      |                  | 1000BaseSFP,            |            | 1000BaseSFP,            |            | 1000BaseSFP,        |             |  |
| Standard Temperature | Wide Temperature | LC Connector, 10 km     |            | LC Connector, 20 km     |            | LC Connector, 40 km |             |  |
| (0 to 60°C)          | (-40 to 85°C)    | TX 1310 nm, TX 1550 nm, |            | TX 1310 nm, TX 1550 nm, |            | TX 1310 nm,         | TX 1550 nm, |  |
|                      |                  | RX 1550 nm              | RX 1310 nm | RX 1550 nm              | RX 1310 nm | RX 1550 nm          | RX 1310 nm  |  |
| SFP-1G10ALC          | SFP-1G10ALC-T    | 1                       | -          | -                       | -          | -                   | -           |  |
| SFP-1G10BLC          | SFP-1G10BLC-T    | -                       | 1          | -                       | -          | -                   | -           |  |
| SFP-1G20ALC          | SFP-1G20ALC-T    | -                       | -          | 1                       | -          | -                   | -           |  |
| SFP-1G20BLC          | SFP-1G20BLC-T    | -                       | -          | -                       | 1          | -                   | -           |  |
| SFP-1G40ALC          | SFP-1G40ALC-T    | -                       | -          | -                       | -          | 1                   | -           |  |
| SFP-1G40BLC          | SFP-1G40BLC-T    | -                       | -          | -                       | -          | -                   | 1           |  |

## **Available Models**

#### The SFP-1G series modules can be used with the following products:

ICS-G7850A/G7852A series, ICS-G7850/G7852 series, ICS-G7750A/G7752A series, ICS-G7750/G7752 series, IM-G7000A-4GSFP, IM-G7000-4GSFP, ICS-G7826A/G7828A series, ICS-G7826/G7828 series,

ICS-G7526A/G7528A series, ICS-G7526/G7528 series, IKS-G6524A/G6824A series, IKS-G6524/G6824 series, IKS-6726A/6728A series, IKS-6726/6728 series, IM-2GSFP, EDS-611/619 series, EDS-G516E series, EDS-G512E series, EDS-G509 series, EDS-518A series, EDS-510A series, EDS-510E series, EDS-G308 series, EDS-210A series, IKS-6728A-8PoE series, IKS-6728-8PoE series, EDS-P510A-8PoE series, EDS-P510 series, EDS-G205A-4PoE series, PM-7200-2G/4G series, PM-7500-2G/4G series, PT-G7509 series, IMC-101G series, EDR-G903/G902 series, EDR-810 series, PT-7528 series

## Package Checklist

- SFP-1G module
  - Warranty card



# **SFP-1G Copper Series**

1-port Gigabit Ethernet copper SFP modules
Compliant with IEEE 802.3,2002
Fixed 1000 BASE-T speed
Hot pluggable RJ45 connector
TTL signal detection (RX los)
RoHS compliant and lead free

# : Specifications

### Interface

**Gigabit Ethernet Ports:** 1 **Connectors:** RJ45 The port can not be used for Turbo Ring v1, Turbo Ring v2, and Turbo Chain.

# Power Requirements

**Input Voltage:** Single 3.3VDC power supply **Power:** 10.5 W under typical operation

## **Environmental Limits**

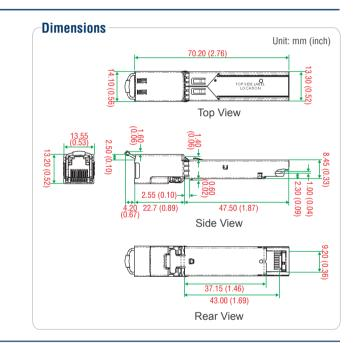
Operating Temperature: -40 to 75°C (-40 to 167°F) Storage Temperature: -40 to 85°C (-40 to 185°F) Ambient Relative Humidity: 5 to 95% (non-condensing)

### Standards and Certifications

Safety: CE,FCC, UL, TUV 60950-1

## Warranty

Warranty Period: 5 years Details: See www.moxa.com/warranty



## **Crdering Information**

## **Available Models**

SFP-1GTXRJ45-T: SFP module with fixed 1000BaseT port, RJ45 connector, -40 to 75°C operating temperature The SFP-1G Copper series modules can be used with the following products:

ICS-G7850A/G7852A series, ICS-G7850/G7852 series, ICS-G7750A/G7752A series, ICS-G7750/G7752 series, ICS-G7826A/G7828A series, ICS-G7826/G7828 series, ICS-G7826A/G7528A series, ICS-G7526/G7528 series, IKS-G6524A/ G6824A series, IKS-G6524/G6824 series, EDS-G516E series, EDS-G512E series, EDS-G308 series, EDS-210A series, EDS-G205A-4PoE series, PT-7528 series

- Package Checklist -
- SFP-1G copper module
- Warranty card

# **SFP-1FE Series**

# 1-port Fast Ethernet SFP modules



- > IEEE 802.3u compliant
- > Differential PECL inputs and outputs
- > TTL signal detect indicator
- > Hot pluggable LC duplex connector
- > Class 1 laser product; complies with EN 60825-1



# **:** Specifications

## **Optical Fiber**

|                  | Fast Ethernet     |                    |                    |  |  |  |  |
|------------------|-------------------|--------------------|--------------------|--|--|--|--|
|                  | SFP-M             | SFP-S              | SFP-L              |  |  |  |  |
| Wavelength       | 1300 nm           | 1310 nm            | 1550 nm            |  |  |  |  |
| Max. TX          | -8 dBm            | 0 dBm              | 0 dBm              |  |  |  |  |
| Min. TX          | -18 dBm           | -5 dBm             | -5 dBm             |  |  |  |  |
| RX Sensitivity   | -34 dBm           | -34 dBm            | -34 dBm            |  |  |  |  |
| Link Budget      | 26 dB             | 29 dB              | 29 dB              |  |  |  |  |
| Typical Distance | 4 km <sup>a</sup> | 40 km <sup>b</sup> | 80 km <sup>b</sup> |  |  |  |  |
| Saturation       | 0 dBm             | -3 dBm             | -3 dBm             |  |  |  |  |

a. 50/125 µm or 62.5/125 µm, 800 MHz \* km @ 1300 nm multi-mode fiber optic cable

b.  $9/125 \ \mu m$  single-mode fiber optic cable

#### Interface

Ethernet Ports: 1 Connectors: Duplex LC Connector

## Environmental Limits

Operating Temperature: -40 to 85°C (-40 to 185°F) Storage Temperature: -40 to 85°C (-40 to 185°F) Ambient Relative Humidity: 5 to 95% (non-condensing)

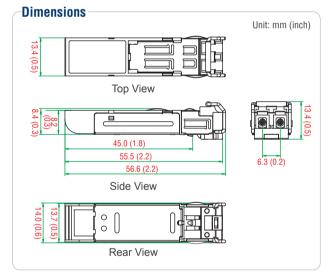
## **:** Ordering Information

## **Standards and Certifications**

Safety: UL 60950-1, TÜV Marine: DNV, GL, LR, NK

## Warranty

Warranty Period: 5 years Details: See www.moxa.com/warranty



| Available Models | Port Interface  |                     |                     |  |  |  |  |  |
|------------------|---|---------------------|---------------------|--|--|--|--|--|
| Wide Temperature | 100BaseFX, Multi-mode, 100BaseFX, Single-mode, 100BaseFX, Single-mo |                     |                     |  |  |  |  |  |
| (-40 to 85°C)    | LC Connector, 4 km  | LC Connector, 40 km | LC Connector, 80 km |  |  |  |  |  |
| SFP-1FEMLC-T     | 1   | -                   | -                   |  |  |  |  |  |
| SFP-1FESLC-T     | -   | 1                   | -                   |  |  |  |  |  |
| SFP-1FELLC-T     | _   | -                   | 1                   |  |  |  |  |  |

## **Available Models**

#### The SFP-1FE series modules can be used with the following products:

IM-G7000A-4GSFP, IM-G7000-4GSFP, ICS-G7826A/ G7828A series, ICS-G7826/G7828 series, ICS-G7526A/G7528A series, ICS-G7526/G7528 series, IKS-G6524A/G6824A series, IKS-G6524/G6824 series, IKS-6726A/6728A series, IKS-6726/6728 series, IM-6700A-8SFP, IM-6700-8SFP, EDS-611/619 series, EDS-G516E series, EDS-G512E series, IKS-G726/6728 series, IM-6700A-8SFP, IM-6700-8SFP, EDS-611/619 series, EDS-G516E series, EDS-G512E series, IKS-G726/6728 series, IM-6700A-8SFP, IM-6700-8SFP, EDS-611/619 series, EDS-G516E series, EDS-G512E series, IKS-G726/6728 series, IKS-G726/6728 series, IKS-G726/6728 series, IM-6700A-8SFP, IM-6700-8SFP, EDS-611/619 series, EDS-G516E series, EDS-G512E series, IKS-G726/6728 series, IK

## Package Checklist -

- SFP-1FE module
- Warranty card

EDS-G509 series, EDS-510E series, EDS-G308-2SFP, EDS-210A series, IKS-6728A-8PoE series, IKS-6728-8PoE series, EDS-P510A-8PoE series, EDS-P510 series, PM-7200-8SFP, EDR-G903/G902 series, PT-7528 series, PT-G7509 series, PM-7500-2GTXSFP, PM-7500-4GTXSFP